Totals

2010-2011 GMT Reports for District (or Undistricted) District 14 E

Totals

-15

113

GMT: STEVEN D SHERER Location: PENNSYLVANIA GMT CA: 1

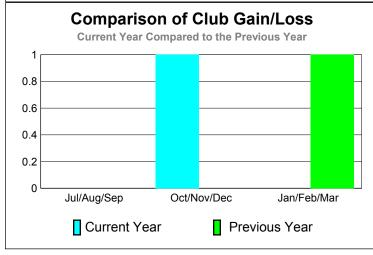
C1 1

| | <u>Club</u> Results 2010-2011 | | | | 2009-2010 |
|-------------|----------------------------------|-------------------------------|-----------------------------------|----------------------------------|----------------------------------|
| Month | New Club <u>Goal</u> | Actual New <u>Clubs</u> | Actual Dropped <u>Clubs</u> | Gain/ Loss of <u>Clubs</u> | Gain/ Loss of <u>Clubs</u> |
| Jul/Aug/Sep | 0 | 0 | 0 | 0 | 0 |
| Oct/Nov/Dec | 0 | 1 | 0 | 1 | 0 |
| Jan/Feb/Mar | 0 | 0 | 0 | 0 | 1 |

0

CLURS

Club Results 2010-2011 Goal, New, Dropped, Gain/Loss 1 0.8 0.6 0.4 0.2 0 Jul/Aug/Sep Oct/Nov/Dec Jan/Feb/Mar Goal Actual Dropped Gain Loss



YTD Status Quo Clubs 2010-2011

Status Quo Clubs Compared to Status Quo Members

6
4
2
0
-2
-4
-6

Jul/Aug/Sep Oct/Nov/Dec Jan/Feb/Mar

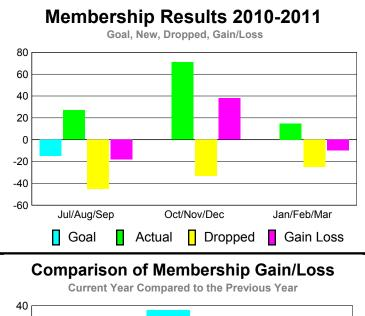
Status Quo Clubs Total Status Quo Members

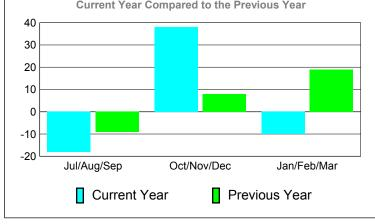
MEMBERSHIP **Membership** Results <u>Membership</u> 2010-2011 2009-2010 Actual Gain/ Net **Actual** Gain/ Memb New Dropped Loss of Loss of Month **Memb** Goal Memb Memb Memb Jul/Aug/Sep -15 -45 -18 -9 27 Oct/Nov/Dec 71 0 -33 38 8 Jan/Feb/Mar 0 15 -25 -10 19

-103

10

18





Gender Comparison 2010-2011

